

A fabulous three bedroom split-level flat with a private garden





#### **Local Information**

Earlsfield Road runs from the green open space of Wandsworth Common to the excellent shops, wine bars and restaurants in Earlsfield. The large supermarkets of Waitrose and Sainsbury's, with chain stores, are nearby at the Southside Centre. Transport links are good either by bus or from Earlsfield mainline station.

## About this property

Arranged over three wonderful floors is this beautifully presented three bedroom, split-level flat. This property has been designed to an exquisite standard, with magnificent attention to detail throughout. The property itself offers a wealth of natural light, as well as a great deal of living and entertaining space. The ground floor of the property locates the bright and spacious, open plan kitchen/dining area/reception room. The kitchen features an array of integrated appliances, ample surface space and large skylights. The reception room benefits from an abundance of natural light, flowing through to French doors into a beautifully maintained private deck area & garden. This flat is set at the back of the building facing away from Earlsfield road, making this a perfect space for outside entertaining and al fresco dining in the sunnier months. The first floor comprises the first double

bedroom, benefitting from ample built-in wardrobe space. The family bathroom is located adjacent to this, with a bath and overhead shower. Completing the property is the second floor, which holds the two further double bedrooms, one of which is currently being utilized as a study and guest room.

## **Tenure**

Share of Freehold

## **Local Authority**

London Borough of Wandsworth

## **Energy Performance**

EPC Rating = C

## Viewing

All viewings will be accompanied and are strictly by prior arrangement through Savills Wandsworth Office.
Telephone:

+44 (0) 20 8877 1222.







+44 (0) 20 8877 1222 sophie.barton@savills.com



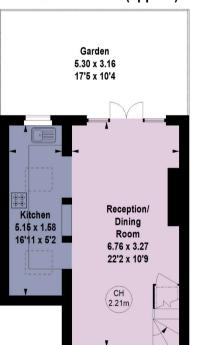


# Earlsfield Road, SW18

**Gross internal area (approx)** 

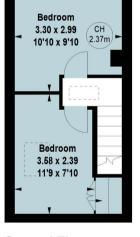
75.53 sq m / 813 sq ft





Key: CH - Ceiling Height





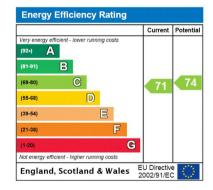
**Ground Floor** 

**First Floor** 

Second Floor

For Identification Only. Not To Scale.

© Click London Limited



Important Notice Savills, its clients and any joint agents give notice that 1: They are not authorised to make or give any representations or warranties in relation to the property either here or elsewhere, either on their own behalf or on behalf of their client or otherwise. They assume no responsibility for any statement that may be made in these particulars. These particulars do not form part of any offer or contract and must not be relied upon as statements or representations of fact. 2: Any areas, measurements or distances are approximate. The text, photographs and plans are for guidance only and are not necessarily comprehensive. It should not be assumed that the property has all necessary planning, building regulation or other consents and Savills have not tested any services, equipment or facilities. Purchasers must satisfy themselves by inspection or otherwise. 20210817TACB

