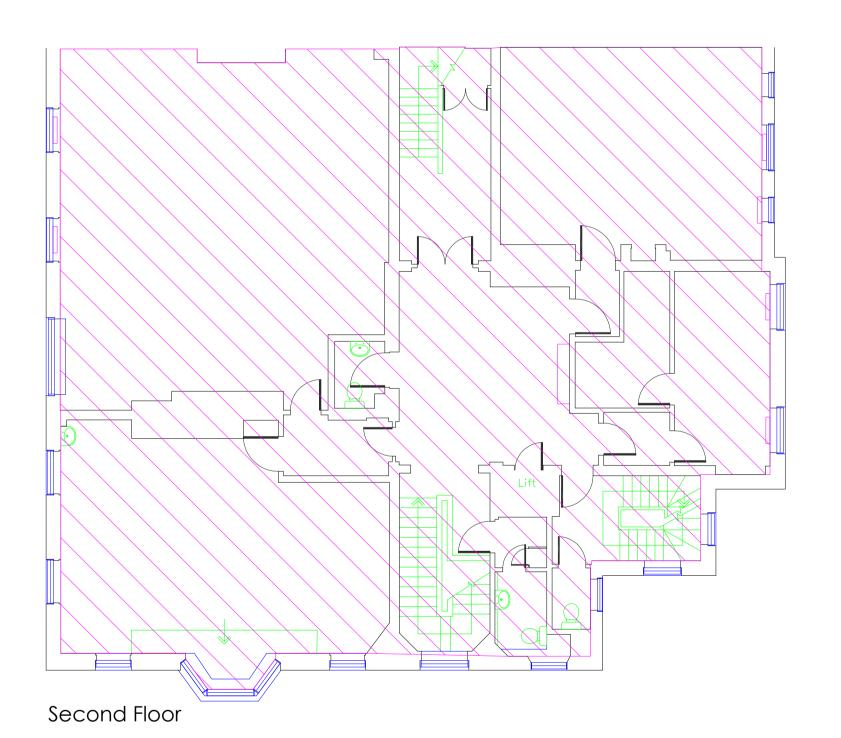
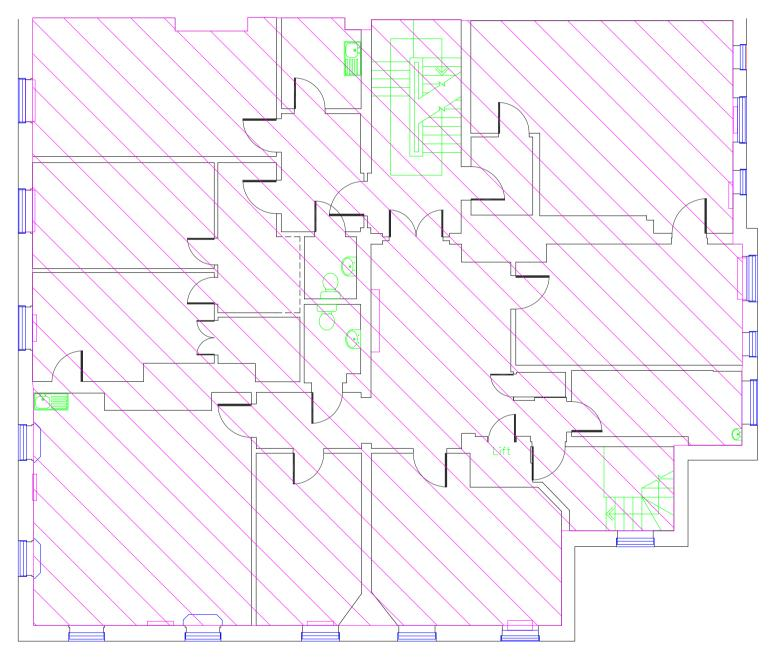
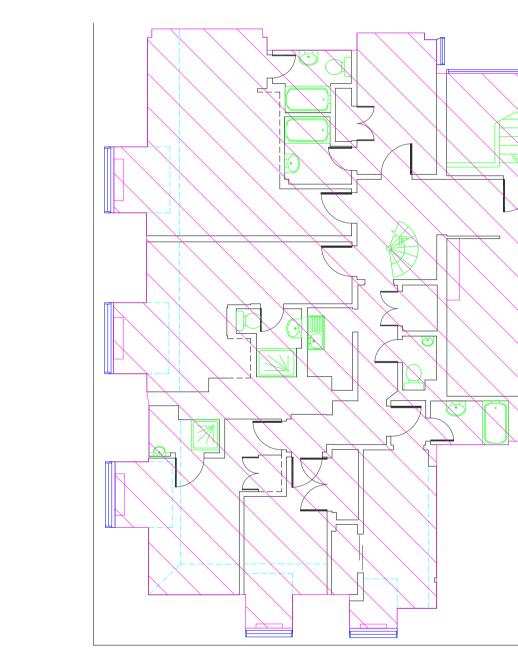
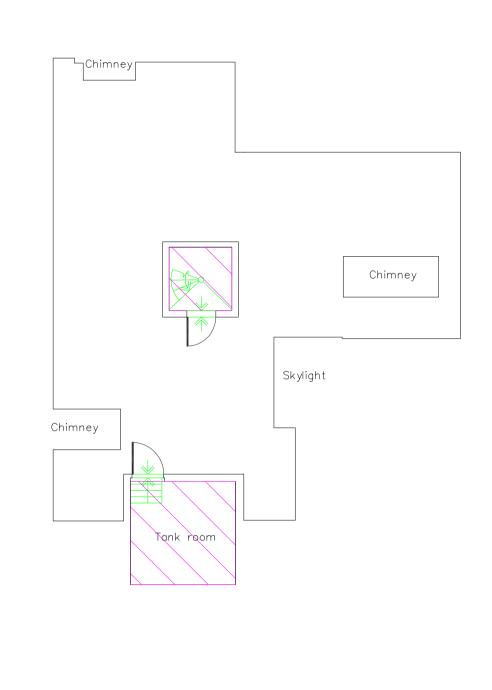


Lower Ground Floor









Third Floor

| Areas | GIA | |
|--------------------|----------------------|-----------------------|
| Lower Ground Floor | 306.1 m ² | 3295 ft ² |
| Ground Floor | 273.8 m ² | 2947 ft ² |
| First Floor | 246.9 m ² | 2658 ft ² |
| Second Floor | 284.7 m ² | 3064 ft ² |
| Third Floor | 282.5 m ² | 3041 ft ² |
| Fourth Floor | 210.7 m ² | 2268 ft ² |
| Roof | 10.4 m² | 112 ft² |
| Total | 1615 m² | 17385 ft ² |

Notes & Revisions

Fourth Floor Roof

Areas

Project

Levy Real Estate

1 Chelsea Embankment London SW3 4LG

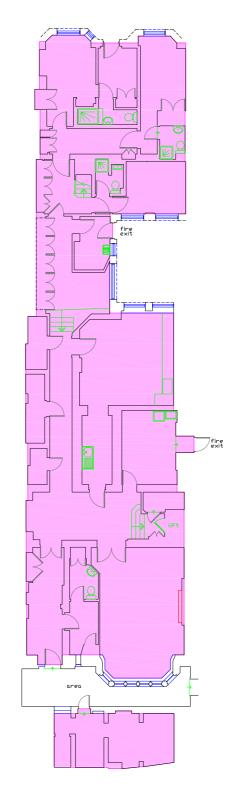
| Title | Plans and Gross Internal Area (GIA) |
|-------|-------------------------------------|
| Ref | 3386-02 |
| Scale | 1:100 on A1 |
| Date | Nov. 2021 |

ALTHOUGH EVERY ENDEAVOUR IS MADE TO PROVIDE AN ACCURATE SURVEY DRAWING IT IS RECOMMENDED THAT CRITICAL DIMENSIONS SHOULD BE CHECKED ON SITE. INACCESSIBLE AREAS WILL BE SHOWN USING A BROKEN LINE.

| Ross | Lair | ~ (|
|---------|---------|------------|
| measure | surveys | |

5 Lower King Street Royston, Herts SG8 5AL 01763 249949 surveys@rosslaird.co.uk www.rosslaird.co.uk





DHEF

2 Chelsea Embankment London SW3 4LG

ross laird measured surveys

5 Lower King Street Royston, Herts SG8 5AL 01763 249949 surveys@rosslaird.co.uk www.rosslaird.co.uk

title: Floor Plans

ref: 3562-01

scale: 1:200 on A3

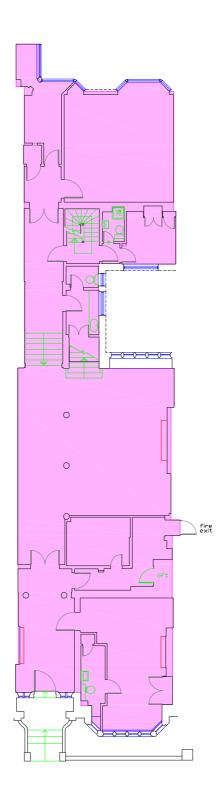
date: March 2023

0 2m 4m 6m 8m 10m

all dimensions taken to face of dry lining or wall cladding if applicable although every endeavour is made to provide an accurate survey drawing it is recommended that all critical dimensions should be checked on site in

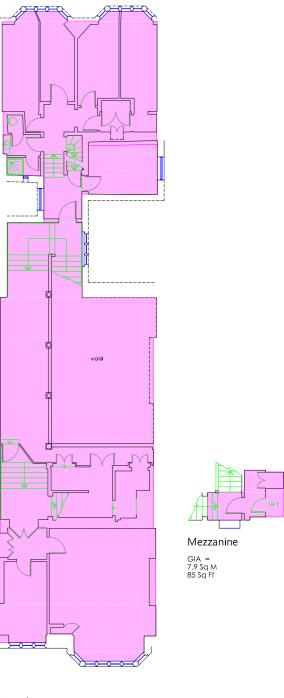
Basement

GIA = 262.6 Sq M 2827 Sq Ft



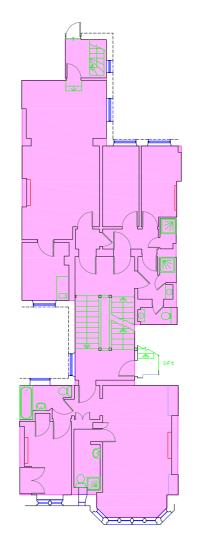
Ground Floor

GIA = 247.9 Sq M 2668 Sq Ft

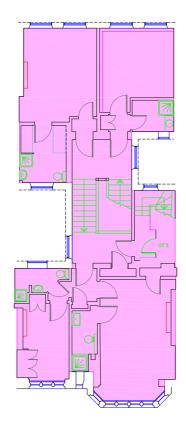


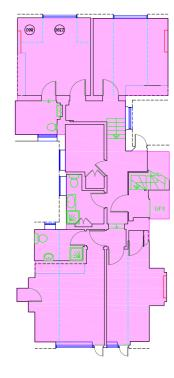
First Floor

GIA = 245.5 Sq M 2643 Sq Ft



Mezzanine
GIA =
5.8 Sq M
62 Sq Ft





DHEF 2 Chelsea Embankment London SW3 4LG

ross laird measured surveys

5 Lower King Street Royston, Herts SG8 5AL 01763 249949 surveys@rosslaird.co.uk www.rosslaird.co.uk

title: Floor Plans

ref: 3562-02

scale: 1:200 on A3

date: March 2023

0 2m 4m 6m 8m 10m

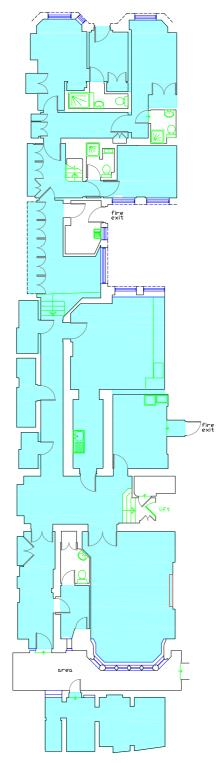
all dimensions taken to face of dry lining or wall cladding if applicable although every endeavour is made to provide an accurate survey drawing it is recommended that all critical dimensions should be checked on site in

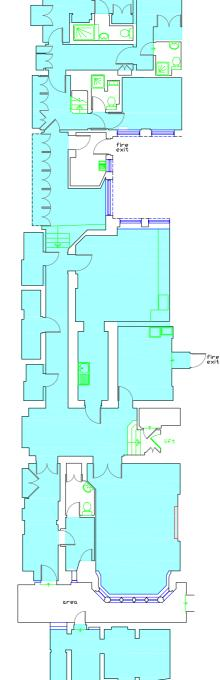
Second Floor

GIA = 157.1 Sq M 1691 Sq Ft Third Floor

GIA = 136.9 Sq M 1474 Sq Ft Fourth Floor

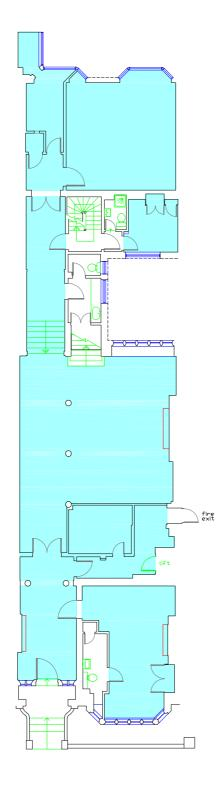
GIA = 109 Sq M 1173 Sq Ft





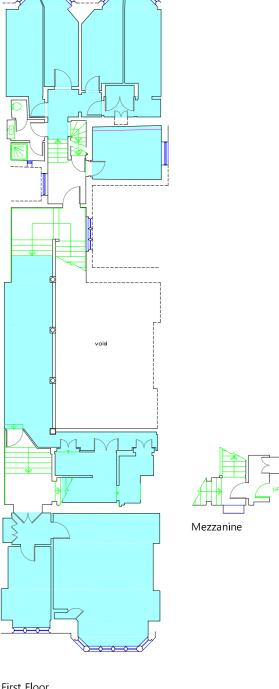
Basement

NIA = 211.9 Sq M 2281 Sq Ft





NIA = 208.2 Sq M 2241 Sq Ft



First Floor

NIA = 150.8 Sq M 1623 Sq Ft

DHEF

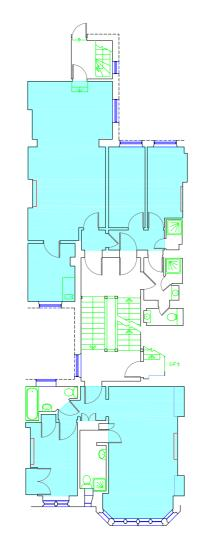
2 Chelsea Embankment London SW3 4LG

ross laird measured surveys

5 Lower King Street Royston, Herts SG8 5AL 01763 249949 surveys@rosslaird.co.uk www.rosslaird.co.uk

title: Floor Plans 3562-01 ref: scale: 1:200 on A3 date: March 2023 2m 4m 6m 8m 10m

all dimensions taken to face of dry lining or wall cladding if applicable although every endeavour is made to provide an accurate survey drawing it is recommended that all critical dimensions should be checked on site in



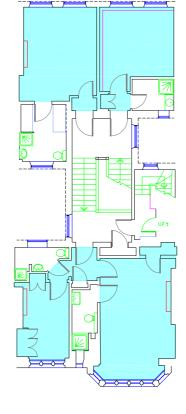
Second Floor

NIA = 104.8 Sq M 1128 Sq Ft



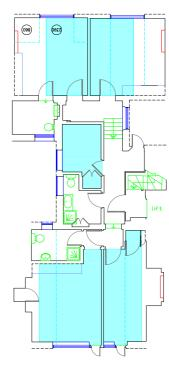
Mezzanine

NIA = 1.6 Sq M 17 Sq Ft





NIA = 78.4 Sq M 844 Sq Ft



Fourth Floor

NIA = 50.8 Sq M 547 Sq Ft

SW3 4LG

2 Chelsea Embankment

DHEF

London

ross laird measured surveys

5 Lower King Street Royston, Herts SG8 5AL 01763 249949 surveys@rosslaird.co.uk www.rosslaird.co.uk

title: Floor Plans

ref: 3562-02

scale: 1:200 on A3

date: March 2023

0 2m 4m 6m 8m 10m

all dimensions taken to face of dry lining or wall cladding if applicable although every endeavour is made to provide an accurate survey drawing it is recommended that all critical dimensions should be checked on site in